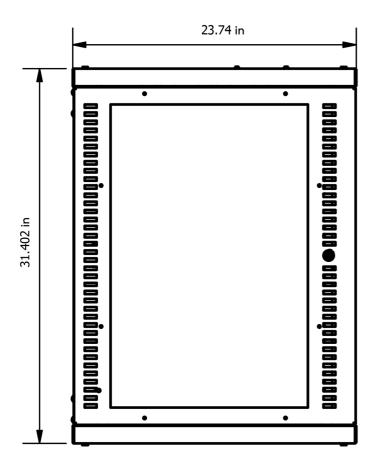
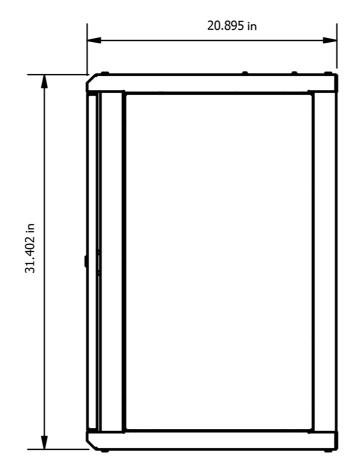



TOP VIEW



FRONT VIEW





SIDE VIEW

FINISH



Heavy duty steel construction TRUE 15RU ZONE 4 Seismic Rated Front/rear tapped for 15 screws with RU markings

WALL MOUNT CABINET

